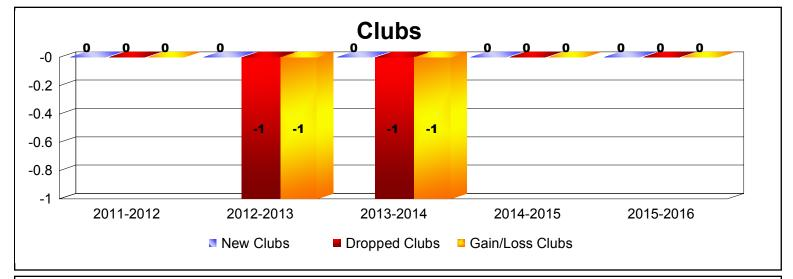
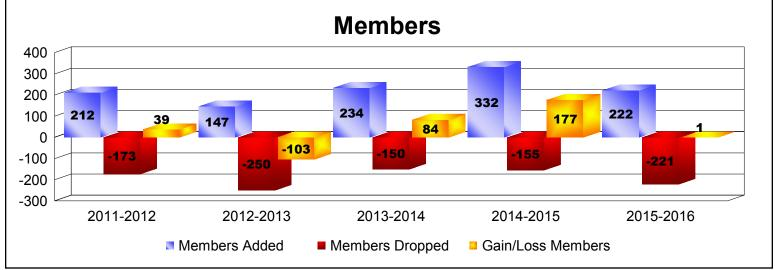
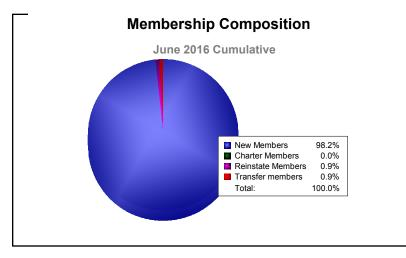
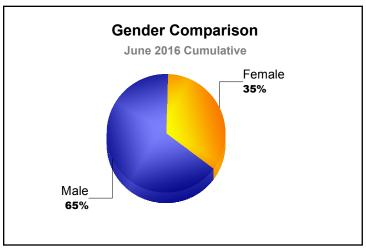
District 332 B As of June 2016 Cumulative

Year	New Clubs	Dropped Clubs	Gain/ Loss Clubs	New Members	Charter Members	Reinstate Members	Transfer Members	Total Member Added	Total Members Dropped	Gain/ Loss Members
2011-2012	0	0	0	206	0	3	3	212	-173	39
2012-2013	0	-1	-1	142	0	4	1	147	-250	-103
2013-2014	0	-1	-1	228	0	0	6	234	-150	84
2014-2015	0	0	0	328	0	4	0	332	-155	177
2015-2016	0	0	0	218	0	2	2	222	-221	1
Average	0	0	0	224	0	3	2	229	-190	40









MBR0065 Page 1 of 1 9/15/2016 10:43:45AM